

Camera Installation Guide




Figure 1: MIPI-CSI Connectors Location (Left: CSI1, Right:CSI0)




Figure 2: How to connect the cable to camera module




Figure 3: How to connect the cameras to the V5 board